Foster ==



OUTLINE H25

Kitchen Sinks Code: 6625 000



DETAILS

Edge/Installation Type	Rim h25 mm
Material	AISI 304 stainless steel
Texture	Brushed in line
Base	90 cm
Dimensions	880 x 518 mm
Standard fittings	Fixing hooks, gasket, drain, overflow and siphon, boxed packing
Mixer holes	2 standard holes - 3rd hole on request
Built-in hole	View technical data sheet
Drainer	No



Number of bowls	1 bowl
Waste fitting	Drain with automatic control SPACE (PUSH)
EQUIPMENT	
8407 116 - Space Push automatic waste fitting 8100 606 - Black grid 8100 607 - Black grid	
FEATURES	
Deep bowls	This bowls reach an important depth, over 20 cm, thanks to the advanced production technology, that can be offer great capiency and practicity in all the washing operations.
High thickness	1mm thick steel. A significant thickness, which guarantees the maximum sturdiness and durability.
Perimetral overflow	The overflow is always a security on the Foster sinks that prevents the overflow of water in case of oversights. The perimeter drain solution improves aesthetics thanks to its square and essential shape.
Small radius	Bowls with squared shapes with a modern design and an increased capacity, for a minimal aesthetics connected with an extreme practicity.

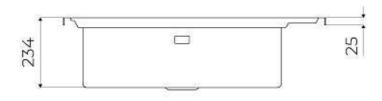
The elegant SPACE steel cap closes the drain and leaves no visible residues collected in the basket below. Space also has a small footprint and allows the optimal use of the under-sink

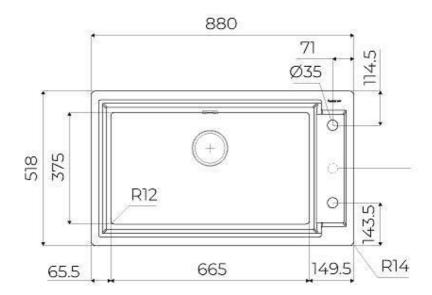
TECHNICAL DATA

Space waste fitting

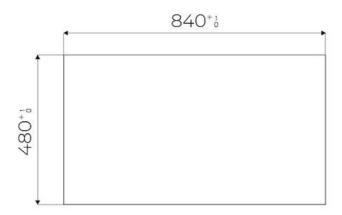
compartment.

Foster ==









Foster ==

GALLERY











EQUIPMENT



Black Grid 8100 606



Black Grid 8100 607



Space Push automatic waste fitting
- PP
8407 116

OPTIONAL ACCESSORIES



Stainless steel basket 8611 000



Stainless steel perforated tray 8156 000



Walnut-wood chopping board 8642 004



RECOMMENDED PAIRINGS







OUTLINE GAS H25 7441 000